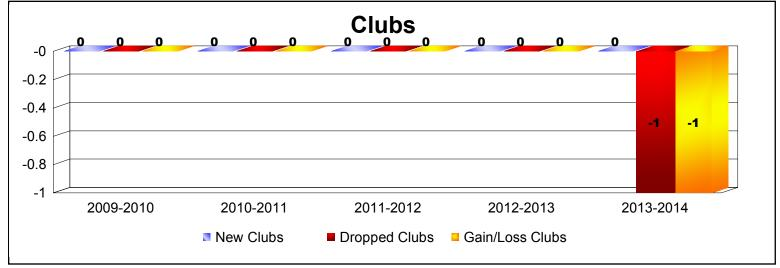
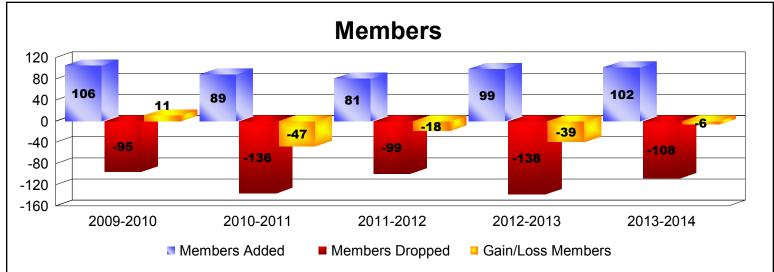
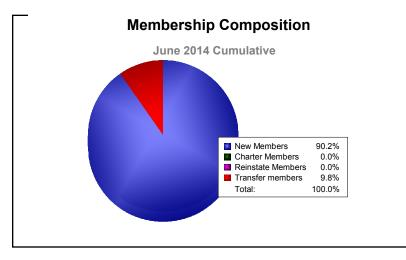
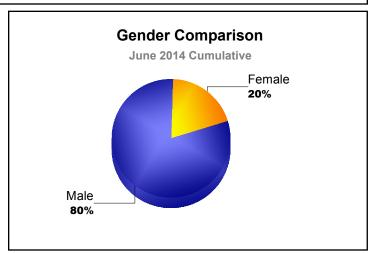
District 103CE As of June 2014 Cumulative

Year	New Clubs	Dropped Clubs	Gain/ Loss Clubs	New Members	Charter Members	Reinstate Members	Transfer Members	Total Member Added	Total Members Dropped	Gain/ Loss Members
2009-2010	0	0	0	97	0	6	3	106	-95	11
2010-2011	0	0	0	77	0	3	9	89	-136	-47
2011-2012	0	0	0	74	0	0	7	81	-99	-18
2012-2013	0	0	0	95	0	0	4	99	-138	-39
2013-2014	0	-1	-1	92	0	0	10	102	-108	-6
Average	0	0	0	87	0	2	7	95	-115	-20









MBR0065 Page 1 of 1 9/2/2014 12:29:26PM